2004-07-22

NIC Technical Document # 9 Bob Frank Gwen Frishkoff Colin Davey Kevin Glass

Evaluating Results of ICA applied to Real EEG Data: Seeding the blink template gives superior results

Introduction

FastICA, fixed vs. random seeds. -3 runs with random seeds -1 run with fixed seed = identity matrix -1 run with fixed seed = blink template

allowing for some refinement of solution for first (fixed) column of mixing matrix

Metrics for choosing a "good" run with multiple random seeds

<u>Methods</u>

-input = blinky but otherwise "clean" data:
-omit bad samples (with saturated observations)
-detect and interpolate bad channels for each "segment" (defined as contiguous 200ms intervals from beginning to end of file)
-baseline or mean correct data prior to ICA?

00							🚊 ON-	-101-bm	.fil.bcr	.34.avg	eyeb2											
Scale Time	Events	Tracks Nav																				œ
Time Scale:				Amplitude Se						Polarity:												_
Fit 1:1 🍿	// 120	+ mm/sec	•	Fit 1:1	~ M (0.75	¢ μV/m	m	÷	8 8												
9± 8± =±	a		te e	eyeb eyen	eyeo	eyec b	adc bad	s comm	moto	emg n	ois											
🗄 🏂 User bli	inks 📖			and the last last last last					нанан	a a a eyel												16.16
	0 # 🖬	🗄 * 🗮 🚛 🖅 🕂 Filt	er (IIR): No	one	•	Montage	: 33 Nan	ned 1.0		•											-	-
								2	11	. 1	N I											
🕒 Fz	3	~						- 1	11	$ \rightarrow $	1 1											
🕒 Fp2		mm.						A	XI		N									\sim	\sim	
🕒 Fc1		- www				200	÷~~	-y-	11		1	1 -	_~~		~~~			T-	ww	m	$\sim \sim$	
🕒 Fpz	3	min	- Y		W				1/-	~	11/	1-11						$h \sim$				
🕞 F3	3	~t	200			-			11		N,	11		-		\sim	~~~		~~	\sim	-	
🕒 Fp1	3		-					1	× /		1	12	n ha	2	not	_		ha	2		5	
🕒 F7		~	200-					-1			11					- L	~~~		~~~~~~~~~~~~~~~~~~~~~~~~~~~~~~~~~~~~~~~	\sim	$1 \sim$	
🕒 Fc5	3	~~~	- ~	<u>~~</u> ~	m	~~~	~~~~	- John			1	\mathbb{N}				~1		h	A	~~~		
🕞 C 3	3	~			_ <u>\~</u>					-	H			<u></u>		-	-				5-7	
🕞 Ft9		~	~							~	N							\sim			~	
⊕ T7		~								-	-		-			_	/					
🕒 Cp5	3										~~						_					
🕞 Cp1	3								_	-		\rightarrow		+		-	~					
🕒 Tp9	3								~~~~~~~~~~~~~~~~~~~~~~~~~~~~~~~~~~~~~~~	~ ~	~~~		1	A			_		~~~		\sim	
🕒 P7										~~		- T	Z_	<u> </u>								
⊕ P3	3								~	-								+		~		
🕞 Pz	3 -									_												
⊕ 01																		<u>+</u>				
🕒 Oz	3								\sim	-1-						-						
⊕ 02	3												~					$\vdash \sim$	~~~~			
🕒 Cp2	3 -										_							1				
⊕ P4	3								~													
🕒 P8	3								-	Ē								$\uparrow \uparrow$				
🕒 Cp6	3										_											
⊕ C4	3 -																	+				
🕒 Tp10	3	~~~~	~						~	-								1				
⊕ T8	-	~					+			5-												
🕒 Fc6	3								~+	-											_	
🕒 Fc2	3								-11	1												
🕒 Ft10	3				+				A	2	1					1						
⊕ F8		~~~~~		~					1		N	\sim									\sim	4
🕞 F4	3										- \	~~	~~~~		~~~~	~~~			~~~		\sim	4

Figure 1. Blink-averaged data before ICA.

<u>Results</u>

[FastICA with blink template seed gave very good results.]

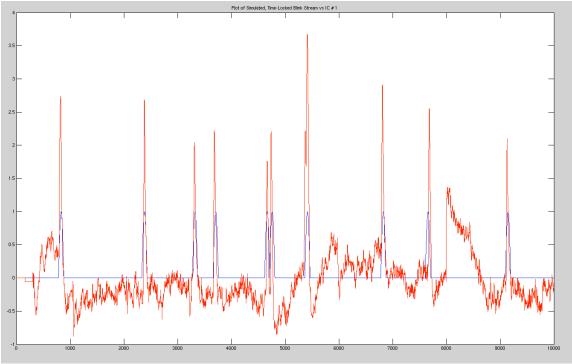


Figure 2. Simulated blink stream overlaid with independent component #1.

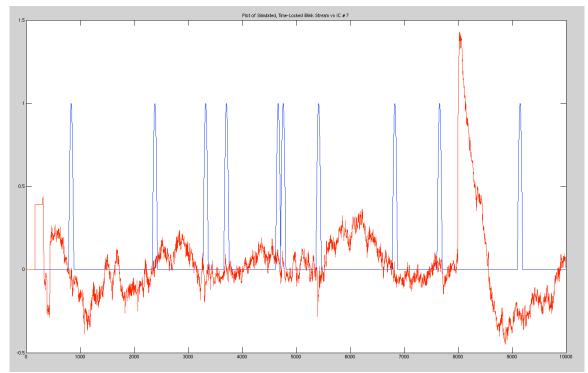


Figure 3. Simulated blink stream overlaid with independent component #7.

00				🖄 ON	101_B	lkMd_f	Tmplt	Sd_lc	a.avg					
Scale Time	e Events	Tracks	Nav											
0± 🗶 🗮	a	19 9 🔝		₩	eyeb	eyem	eyeo	eyed	bad	c bads	comm	moto	emg	nois
🗄 🗶 User b							eye	b a a a	an an			REFERENCE	a a a a a	a né sa né sa né sa i
	0 3	📰 🖽 🐄 🐛	= براجم الم	vr (IIP)-	None		•		ntage:	GSN 200			+	× -
				a (my).	None		-	MO	ntage.	0511 200	250 2.0		•	
🕒 Fz	3											~		
🕒 Fp2	3													
🕞 Fc1	3													
🕒 Fpz	3							_						
	3													
🕒 Fp1	3			-										
⊕ F7	3								_					
🕒 Fc5	3								_					
G C3	3													
🕞 Ft9	3							_	_					
⊕ T7	3								_					
🕒 Cp5	3													
⊕ Cp1	3						_	_						
G Tp9	3													
⊕ P7	3							_	_					
⊕ P3	3							_	_					
🕒 Pz	3							_						
⊕ 01	3							_	_					
⊕ Oz	3													
⊕ 02	3													
G Cp2	3													
⊕ P4	3													
⊕ P8	3													
G Cp6	3													
⊕ C4	3								_					
G Tp10	3													
⊕ T8	3							44						
⊕ Fc6	3													
G Fc2	3													
G Ft10	3													
⊕ F8	3													
G F4	3								_					
⊕ 241	3													
G 242	3													

Figure 4. Independent components #1–34, extracted using FastICA with a fixed seed (blink template).

Independent components #1 and #7 met both of our criteria for blink-related activity: the spatial projectors corresponding to both IC inverted in polarity over the eyes, and both projectors correlated with the blink template, r > .85 (IC#1 correlation = 1.00; IC#7 correlation = 0.87).

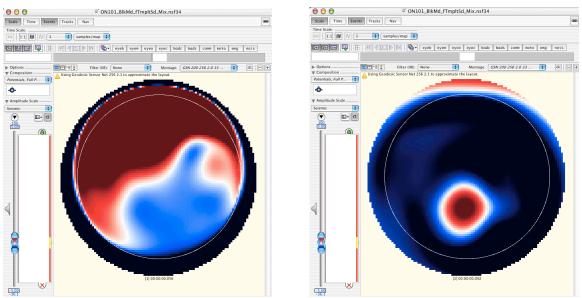


Figure 5. (a) Independent Component #1 (blink-template seed, correlation = 1.00). (b) Independent Component #7 (correlation = .87).

Clearly, some ocular activity remains after subtractin out the contribution of IC#1:

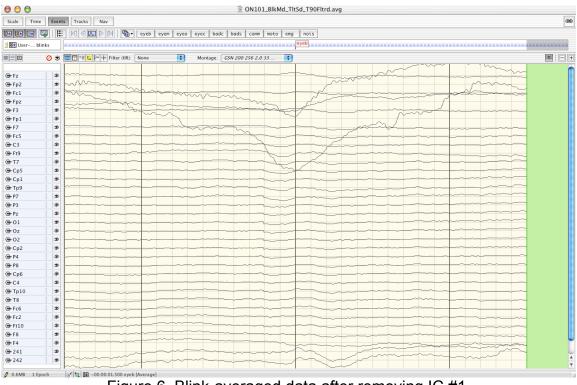


Figure 6. Blink-averaged data after removing IC #1.

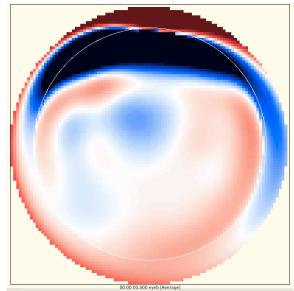


Figure 7. Blink-averaged data after removing IC #1. Topography at time 0 (peak of averaged blink activity).

Further, some channel Fp2 (above the eyes) still has artifacts, even after removal of both IC#1 and IC#7:

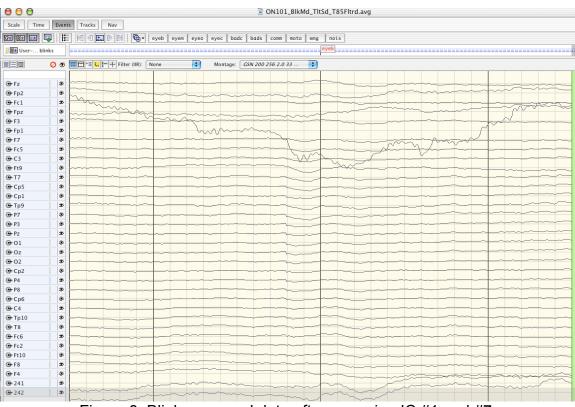


Figure 8. Blink-averaged data after removing IC #1 and #7.




Figure 10. Blink-averaged data after removing IC #1 and #7. Topography at time 0 (peak of averaged blink activity).

(using the time series corresponding to the real blinks to derive a temporal template (similar to the spatial template) -- e.g., crude use of real-blink time series gives low correlation with best-match IC, but correlation is still 10-1,0000 times larger than correlation with any other IC)

INSERT PIC SHOWING RELATIVE CORRELATION OF BLINK STREAM, IC (similar to scree plot, order by correlation)

Next deal with non-blink artifacts (e.g., bad samples) — either by preprocessing the data prior to ICA or through application of automatic artifact detection after ICA filtering.

Summary & Conclusions

Two possible approaches:

1. Use fixed starting seed, based on blink template. Average vs. individualized blink template

2. Use random seed with parallel FastICA-- multiple runs with parFICA & measure relative kurtosis. successful run both captures the blink activity spatially and temporally and has the max nonzero kurtosis (relative to other ICA runs)... to be explored in a subsequent report.